

WARNING Before playing this game, read the Xbox 360® Instruction Manual and any peripheral manuals for important safety and health information. Keep all manuals for future reference. For replacement manuals, see www.xbox.com/support or call Xbox Customer Support.

Important Health Warning About Playing Video Games

Photosensitive seizures

A very small percentage of people may experience a seizure when exposed to certain visual images, including flashing lights or patterns that may appear in video games. Even people who have no history of seizures or epilepsy may have an undiagnosed condition that can cause these "photosensitive epileptic seizures" while watching video games.

These seizures may have a variety of symptoms, including lightheadedness, altered vision, eve or face twitching, jerking or shaking of arms or legs, disorientation, confusion, or momentary loss of awareness. Seizures may also cause loss of consciousness or convulsions that can lead to injury from falling down or striking nearby objects.

Immediately stop playing and consult a doctor if you experience any of these symptoms. Parents should watch for or ask their children about the above symptoms children and teenagers are more likely than adults to experience these seizures. The risk of photosensitive epileptic seizures may be reduced by taking the following precautions: Sit farther from the screen; use a smaller screen; play in a well-lit room; do not play when you are drowsy or fatigued.

If you or any of your relatives have a history of seizures or epilepsy, consult a doctor before playing.

PEGI ratings and guidance applicable within PEGI markets only.

What is the PEGI System?

The PEGI age-rating system protects minors from games unsuitable for their particular age group. PLEASE NOTE it is not a guide to gaming difficulty. Comprising two parts, PEGI allows parents and those purchasing games for children to make an informed choice appropriate to the age of the intended player. The first part is an age rating:-



(









The second is icons indicating the type of content in the game. Depending on the game, there may be a number of such icons. The age-rating of the game reflects the intensity of this content. The icons are:-



















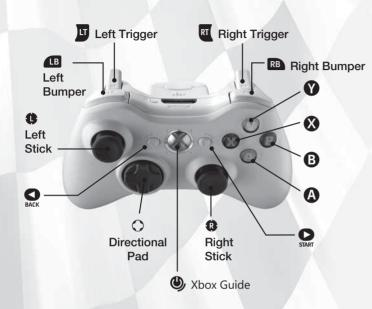


For further information visit www.pegi.info and pegionline.eu

CONTROLLER	
CONNECT TO XBOX LIVE	
CONTROLS	
MRIN MENU	
GRME SCREEN	4
THE RACE-D-RAMA RACING SERIES	5
THE RACE-D-RAMA CIRCUIT	5
GOLD EVENTS	5
EXPLORATION MODE	5
MOUING ALONG	5
STANDARD EVENTS	5
REWARDS	ь
DRIFTING	ь
GRMEPLRY PRUSE MENU	7
MRP SCREEN	7
OPTIONS	7
LICENCE AGREEMENT	8
LIMITED WARRANTY	B
NOTES	10
REGISTER YOUR GAME	12
CUSTOMER SUPPORT	







KETK LIVE

Play anyone and everyone, anytime, anywhere on Xbox LIVE®. Build your profile (your gamer card). Chat with your friends. Download content (TV shows, trailers, HD movies, game demos, exclusive game content, and Arcade games) at Xbox LIVE Marketplace. Send and receive voice and video messages. Use LIVE with both Xbox 360 and Windows®. Play, chat, and download on both your PC and your Xbox 360. LIVE gives you ultimate access to the things you want and the people you know, on both your PC and your TV. Get connected and join the revolution!

Connecting

(

Before you can use Xbox LIVE, connect your Xbox 360 console to a high-speed Internet connection and sign up to become an Xbox LIVE member. For more information about connecting, and to determine whether Xbox LIVE is available in your region, go to www.xbox.com/live/countries.

Family Settings

These easy and flexible tools enable parents and caregivers to decide which games young game players can access based on the content rating. Parents can restrict access to mature-rated content. Approve who and how your family interacts with others online with the Xbox LIVE service. And set time limits on how long they can play. For more information, go to www.xbox.com/familysettings.

ार्गाट विगामसम्बद्ध	
Steer	0
Free Look	0
Gas	(A) button
Brake	⊗ button
Drift	Hold 🗓
Turbo Boost	Hold RT
Tilt	Hold IB
Emergency Brake	3 button
Look Back	Hold RB
180 Turn	Double tap 3 button
Jump	Down then Up on 🥵
Pause	0
Camera	0





Use the **③** / \bigcirc to move up and down through the menu. Press the **④** button to make your selection. Pressing the **⑤** button will bring you back to the previous menu.

Story Mode Compete in the exciting Race-O-Rama racing series!

Arcade Play any of the events you have unlocked during

Story Mode against a friend.

Options Customise your game from a list of possible Options.

See page 7 for more information on the things you

can set / adjust.

Race Position Icons

(



Lap Counter

Speedometer

Race Position Icons

Boost Meter

Shows the cars in the top three positions of the current race. If you are not in the top three, it shows the cars in first and second place, along with your position.

Lap Counter

Shows your current lap and the number of laps in the race.

Speedometer

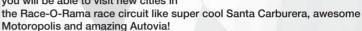
Shows your current speed.

Boost Meter

Shows how much boost you have.

The Race-O-Rama racing series pits the best racers against each other in the widest variety of racing challenges ever!

You'll start the series in the amazing Radiator Springs Speedway. By winning the flashing gold Race-O-Rama events you will be able to visit new cities in





To unlock new cities and work your way to the championship race you must beat all available Gold Events. The Gold Events are easy to find on your mini-map. Just look for the FLASHING GOLD STAR.

╒╬╀┖┛╗╬╓╢┛╓╟┰┛╝╛

Whenever you are not competing in a race or playing a mini-game you will be able to explore whichever city you are in, including Radiator Springs Speedway. Exploration mode is where you will find join points for all the events, including Gold Events!

If you don't know what you need to do, talk to your buddy Mack. He will give you hints and let you know how many gold events you have left to beat before the next city is unlocked. When you are ready to go to the next city talk to Mack and he will take you there. The pause menu will also show you how many gold events you have completed.

These events provide all kinds of fun outside of the Race-O-Rama racing series and allow Lightning McQueen to visit the various shops around Radiator Springs. Notice these events don't have a big star under them! Only Race-O-Rama circuit events have a star and flash.



















Beating events for the first time will reward you with cool new ways to customise Lightning McQueen and his friends with things like paintjobs and new sets of wheels.



Gold Events have 3 Sparkplug Pickups hidden along the race course. Pick up all 3 of these during a single race and you will be awarded new playable characters!

Collect Bolts around Radiator Springs, Santa Carburera, Motoropolis and Autovia. Gold Pickups will award you with 500 Bolts, Silver Pickups will award you with 100 Bolts and Red Pickups will award you with 10 Bolts.

By collecting Bolts Pickups that are scattered throughout the world you will unlock new parts that you can place on Lightning McQueen at Doc's shop!







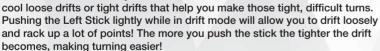


Drifting is a cool new style of driving that Lightning McQueen is really excited about! Now he can use Doc's secret driving techniques everywhere he goes. Remember, sometimes you have to turn left to go right!



(

While driving fast hold the uto enter drift mode. In drift mode you can do



Drift Meter

The Drift Meter shows you the angle that Lightning is drifting. A more extreme angle will put the meter in the green. Combining an extreme angle with a lot of speed will help you score a lot of points!



Press the button at any time during gameplay to pause the game and access the Pause Menu.

Continue Resume gameplay and get back in the race.

Retry Restart your current event.

Options Adjust game settings.

Controls Adjust control settings.

Quit Exit the current event.

Save Game Save your current game (in Story Mode only).

التالية التالية

Selecting "Map" from the Pause Menu while in Explore Mode will display the Map Screen. From here you can view a brief description of any available event. You can even start the event directly from the map screen!

Location Shows the surrounding area currently being

displayed.

Event Shows the currently highlighted event.

Player Icon Shows your current position on the Map.

Unlocked Event Colored dots represent all unlocked and playable

events

Customise your game with the following options.

Bonus Content Check out any unlocked bonus content.

Cheat Codes Enter cheat codes to unlock all sorts of cool stuff!

Sound Options Set volume and configure in-game audio options.

Control Settings View and choose your favorite Control Configuration.

Select Profile Create and change the active player profile.

Select Difficulty Set the difficulty of the racers and mini-games.

Autosave Enable or disable the Autosave feature.

Credits Meet the Cars Race-O-Rama team.









THIS GAME AT www.thq-games.com

- ▶ The latest demos, news, screenshots and videos...
- Access to exclusive members only competitions and special offers...
- **►** The opportunity to take part in Beta testing and shape the THQ games of the future...



THO CUSTOMER SERVICES

AUSTRALIA

Technical Support and Games Hotline 1902 222 448

Call costs \$2.48 (incl GST) per minute Higher from mobile/public phones

ČESKÁ REPUBLIKA

Telefon: + 420 226 225 012 Otevřeno: Po-Pá 9:30 - 18:00 Fmail: podpora@cdproiekt.cz

DEUTSCHLAND

Für spielinhaltliche Fragen Tel 09001 505511

Mo.-Sa. von 11.00-21.00 Uhr (€0.99/Min. aus dem deutschen Festnetz, ggf. abweichende Preise aus dem Mobilfunknetz)

Für technische Fragen Tel. 01805 605511

Mo. - Sa. von 11.00 - 21.00 Uhr (€0,14/Min. aus dem deutschen Festnetz, ggf. abweichende Preise aus dem Mobilfunknetz) Internet: http://support-formular.thg.de (Online-Formular für schriftliche Anfragen)

ESPAÑA

THQ Interactive Entertainment España S.L.U., Avenida de Europa 19, Edificio I 1º B, Pozuelo de Alarcón, 28224 Madrid, ESPAÑA,

(De Lunes a Viernes de 10.00 a 14.00 horas v de 16.00 a 19.00 horas)

Visita nuestra web:

Registra tu juego en www.thq-games.es para acceder a los trucos, al material exclusivo de los juegos, las preguntas frecuentes y al soporte técnico online.

FRANCE

Trucs et astuces : 08 92 68 24 27 (0.34 € la minute)

È inoltre possibile accedere al nostro Servizio Assistenza Tecnica: E-mail: assistenza@thq.com Telefonando a: 02 89418552 Lunedì, Mercoledì e Giovedì dalle 14 alle 18. Registra il tuo gioco su www.thg-games.com/it/ per ottenere una completa assistenza online e trovare risposta alle domande più frequenti.

NEDERLAND

Als je technische problemen met dit spel ondervindt, kun ie contact opnemen met de technische helpdesk in Groot-Brittannië: Telefoon +44 87 06080047 (nationale/internationale telefoontarieven ziin van toepassing) ma t/m vr 8.00 tot 19.00 (GMT) za 9.00 tot 17.00 (GMT)

ÖSTERREICH

Für snielinhaltliche Fragen

Tel. 09001 505511

Mo.-Sa. von 11.00-21.00 Uhr (Die Kosten entsprechen einem Auslandsgespräch nach Deutschland) Für technische Fragen

Tel. 01805 605511 Mo -Sa von 11 00-21 00 Uhr (Die Kosten entsprechen einem Auslandsgespräch nach Deutschland) Internet: http://support-formular.thg.de

(Online-Formular für schriftliche Anfragen)

POLAND

Telefon: +48 22 519 69 66 Godziny otwarcia: Poniedziałek - Pi tek 9:00 - 17:00 Fmail: podpora@cdproiekt.com

PORTUGAL

Informações de Jogos, Truques e Dicas. liga: 256 836 273

(Número sujeito ao tarifário normal da Portugal Telecom) apoioaoconsumidor@ecofilmes.pt HORÁRIO DE FUNCIONAMENTO das 17 00h às 19 00h Todos os dias úteis

SERVICO DE ASSISTÊNCIA TÉCNICA Liga: 707 236 200

HORÁRIO DE FUNCIONAMENTO das 14.00h às 17.30h Todos os dias úteis. Número Único Nacional: €0,11 por minuto

РОССИЯ

Телефон: +44 (0)87 06080047 (оплата звонка из России по международному тарифу) (Пн-Пт с 8.00 до 19.00. Сб с 9.00 до 17.00 по местному времени) Зарегистрируйте игру на сайте www.thg-games.com для доступа к FAQ и полной

SLOVENSKO

онлайн-поддержки

Telefon: + 420 226 225 012 Otváracia doba: Po-Pia 9:30 - 18:00 Email: podpora@cdproiekt.cz

SUISSE/SCHWFIZ/SVIZZERA Für spielinhaltliche Fragen

Tel 09001 505511 Mo -Sa von 11 00-21 00 Uhr

(Die Kosten entsprechen einem Auslandsgespräch nach Deutschland) Für technische Fragen Tel. 01805 605511 Mo. - Sa. von 11.00 - 21.00 Uhr

(Die Kosten entsprechen einem Auslandsgespräch nach Deutschland) Internet: http://support-formular.thg.de (Online-Formular für schriftliche Anfragen)

Telephone: +44 (0)87 06080047 (national/international call rates apply) (Mon-Fri 8.00 am to 7.00 pm, Sat 9.00 am to 5.00 pm) Online: Register your game at www.thq-games.com

for FAQs and full online support

الامار ات العربية المتحدة

تليفون رقم: 637 42 800 الأحد إلى ألخميس من 9:00 ص حتى 6:00 م

بريد إلكتروني: info@plutogt.com



